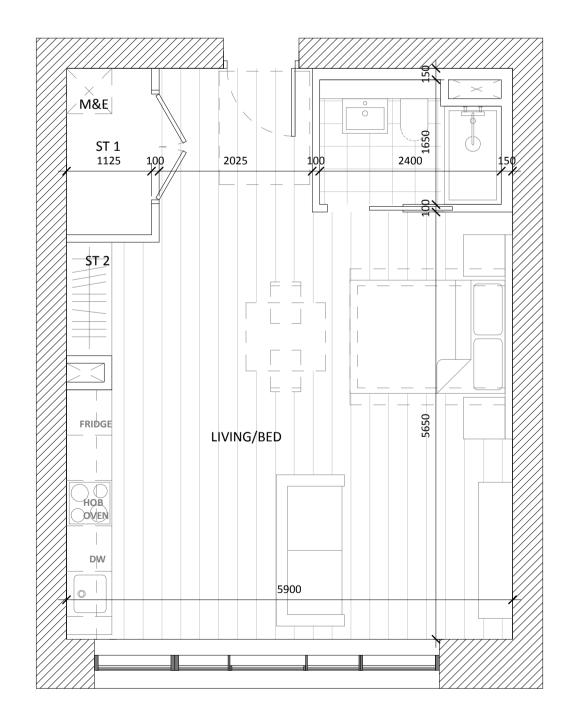
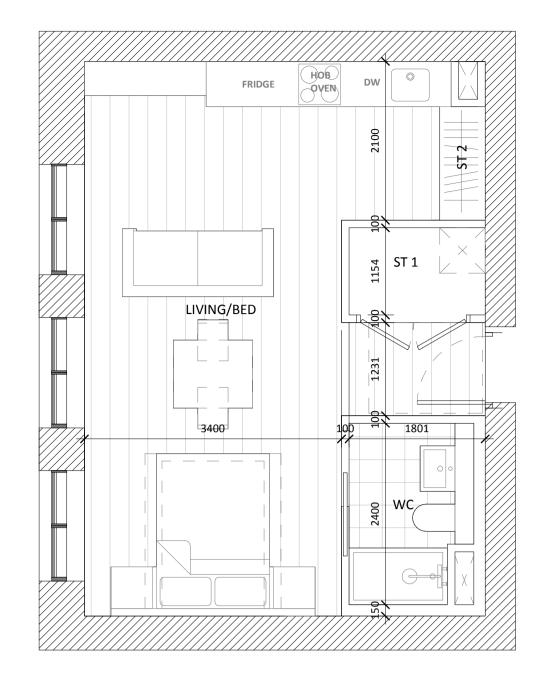


1B1P_D01		
	AREA ACHIEVED (m2)	AREA REQUIRED (m2)
GROSS INTERNAL AREA	40.0	37
NET INTERNAL AREA	37.7	-
LIVING / BED	31.0	30
WC	3.7	-
STORAGE 1	2.1	
STORAGE 2	0.9	3



1B1P_D03			
	AREA ACHIEVED (m2)	AREA REQUIRED (m2)	
GROSS INTERNAL AREA	44.5	37	
NET INTERNAL AREA	42.2	-	
LIVING / BED	35.5	30	
WC	3.7	-	
STORAGE 1	2.1	_	
STORAGE 2	0.9	3	

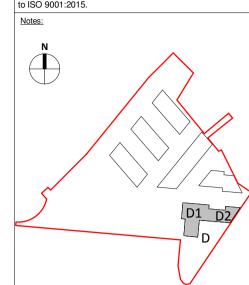



1B1P_D02			
	AREA ACHIEVED (m2)	AREA REQUIRED (m2)	
GROSS INTERNAL AREA	38.9	37	
NET INTERNAL AREA	36.7	-	
LIVING / BED	30.0	30	
WC	3.7	-	
STORAGE 1	1.7	3	
STORAGE 2	1.3		

All dimensions to be checked on site. Figured dimensions take preference over scaled dimensions. Any errors or descrepancies to be reported to the Architects. This drawing may not be edited or modified by the recipient.

Copyright and ownership of this drawing is vested in RKD Architects, whose prior written consent is required for its use, reproduction or for publication to any third party. All rights reserved by the law of copyright and by international copyright conventions are reserved to RKD Architects and may be protected by court proceedings for damages and/or injunctions and costs.

RKD Architects' Quality Management Systems are certified to ISO 9001:2015.





STATUS PLANNING

PROJECT The Connolly Quarter

PROJECT ADDRESS Lands to the Rear of Connolly Station, Dublin 1

DWG TITLE BLOCK D - APARTMENT TYPES
(1 OF 5)

DWG NO.

18135-ARROW-D-ZZ-DR-A-1510

REV. PROJECT NO.
A 18135 SCALE
1 : 50





rkd.ie

